


# MBRB3045CT

Technical Data Data Sheet N0789, Rev. B

RoHS 🗭

# **MBRB3045CT SCHOTTKY RECTIFIER**



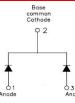
# Features

- 200℃ T<sub>J</sub> operation
- Center tap configuration
- Low forward voltage drop
- High purity, high temperature epoxy encapsulation for enhanced mechanical strength and moisture resistance
- High frequency operation
- Guard ring for enhanced ruggedness and long term reliability
- This is a Pb Free Device
- All SMC parts are traceable to the wafer lot
- Additional testing can be offered upon request

#### **Applications**

- Switching power supply
- Converters
- Free-Wheeling diodes
- Reverse battery protection

# Circuit Diagram



### **Maximum Ratings:**

Characteristics	Symbol	Condition	Max.	Units
Peak Repetitive Reverse Voltage Working Peak Reverse Voltage DC Blocking Voltage	V <sub>RRM</sub> V <sub>RWM</sub> V <sub>R</sub>	-	45	V
Average Rectified Forward Current (Per Device)	lf (AV)	50% duty cycle @Tc=123°C, rectangular wave form	15(Per Leg) 30(Per Device)	A
Peak One Cycle Non-Repetitive Surge Current(Per Leg)	I <sub>FSM</sub>	8.3ms, Half Sine pulse	240	А

### **Electrical Characteristics:**

Characteristics	Symbol	Condition	Тур.	Max.	Units
Forward Voltage Drop	V <sub>F1</sub>	@ 15 A, Pulse, T <sub>J</sub> = 25 °C	0.60	0.65	V
(Per Leg) *	V <sub>F2</sub>	@ 15 A, Pulse, T <sub>J</sub> = 125 °C	0.56	0.62	V
Reverse Current (Per Leg) *	I <sub>R1</sub>	$@V_R = rated V_{R,} T_C = 25 \ ^{\circ}C$	0.06	0.2	mA
	I <sub>R2</sub>	$@V_R = rated V_{R,} T_C = 125 \circ C$	20	40	mA
Junction Capacitance(Per Leg)	Ст	@V <sub>R</sub> = 5V, T <sub>C</sub> = 25 °C f <sub>SIG</sub> = 1MHz	815	900	pF
Series Inductance(Per Leg)	Ls	Measured lead to lead 5 mm from package body	8.0	-	nH
Voltage Rate of Change	dv/dt	-	-	10,000	V/µs

\* Pulse width < 300 μs, duty cycle < 2%

• China - Germany - Korea - Singapore - United States •

http://www.smc-diodes.com - sales@ smc-diodes.com •



Data Sheet N0789, Rev. B

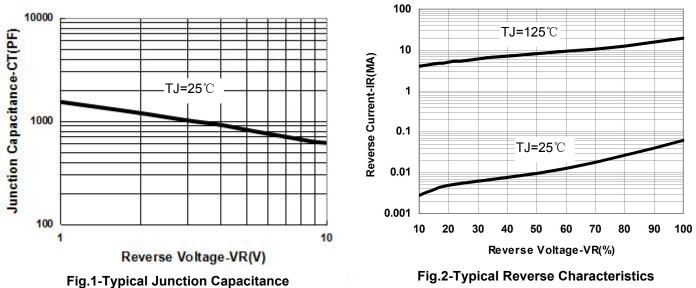
# MBRB3045CT

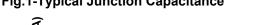
RoHS 🗭

# Thermal-Mechanical Specifications:

Characteristics	Symbol	Condition	Specification	Units
Junction Temperature at reduced reverse voltage at reduced reverse voltage in DC forward mode	TJ	V <sub>R</sub> ≪80%V <sub>RRM</sub> V <sub>R</sub> ≪50%V <sub>RRM</sub>	-55 to +150 -55 to +180 -55 to +200	°C
Storage Temperature	T <sub>stg</sub>	-	-55 to +150	°C
Typical Thermal Resistance Junction to Case(Per Leg)	R <sub>θJC</sub>	DC operation	1.6	°C/W
Approximate Weight	wt	-	2	g
Case Style	D <sup>2</sup> PAK			

### **Ratings and Characteristics Curves**





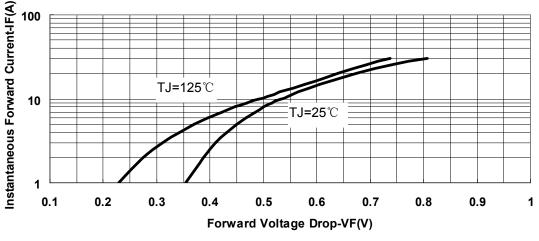


Fig.3-Typical Forward Voltage Drop Characteristics

• China - Germany - Korea - Singapore - United States •

• http://www.smc-diodes.com - sales@ smc-diodes.com •

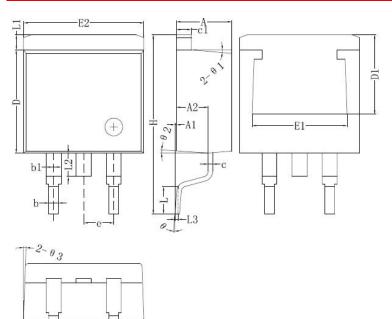


# MBRB3045CT

**Technical Data** Data Sheet N0789, Rev. B



#### Mechanical Dimensions D<sup>2</sup>PAK



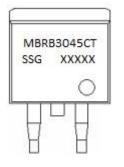
Symbol	Dimensions in millimeters			
, , , , , , , , , , , , , , , , , , ,	Min.	Typical	Max.	
Α	4.47	4.70	4.85	
A1	0	0.10	0.25	
A2	2.59	2.69	2.89	
b	0.71	0.81	0.96	
b1	1.17	1.27	1.37	
С	0.31	0.38	0.61	
c1	1.17	1.27	1.37	
D	8.50	8.70	8.90	
D1	6.40			
E	10.01	10.16	10.31	
E1	7.6			
E2	9.98	10.08	10.31	
е		2.54		
н	14.6	15.1	15.6	
L	2.00	2.30	2.74	
L1	1.12	1.27	1.42	
L2	1.30		2.20	
L3		0.25BSC		
е	0	-	8°	
e1		5°		
e2		4°		
e3		4°		

### **Ordering Information**

Device	Package	Shipping
MBRB3045CT	D <sup>2</sup> PAK	800pcs / reel

For information on tape and reel specifications, including part orientation and tape sizes, please refer to our tape and reel packaging specification.

## **Marking Diagram**



#### Where XXXXX is YYWWL

MBR = Device Type

В

30

45

СТ

YΥ

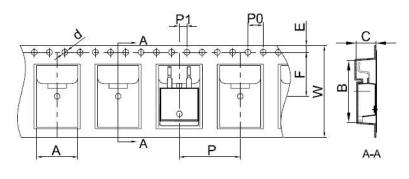
ww

L

SSG

- = Package type = Forward Current (30A)
- = Reverse Voltage(45V)
- = Configuration
- = SSG
- = Year
- = Week = Lot Number

## **Carrier Tape Specification D<sup>2</sup>PAK**



SYMBOL	Millimeters		
STIVIDUL	Min.	Max.	
A	10.70	10.90	
В	16.03	16.23	
С	5.11	5.31	
d	1.45	1.65	
E	1.65	1.85	
F	11.40	11.60	
P0	3.90	4.10	
Р	15.90	16.10	
P1	1.90	2.10	
W	23.90	24.30	

• China - Germany - Korea - Singapore - United States • • http://www.smc-diodes.com - sales@ smc-diodes.com •

Cautions: Molding resin

Epoxy resin UL:94V-0



#### Technical Data Data Sheet N0789, Rev. B

# MBRB3045CT



#### DISCLAIMER:

1- The information given herein, including the specifications and dimensions, is subject to change without prior notice to improve product characteristics. Before ordering, purchasers are advised to contact the SMC - Sangdest Microelectronics (Nanjing) Co., Ltd sales department for the latest version of the datasheet(s).

2- In cases where extremely high reliability is required (such as use in nuclear power control, aerospace and aviation, traffic equipment, medical equipment, and safety equipment), safety should be ensured by using semiconductor devices that feature assured safety or by means of users' fail-safe precautions or other arrangement.

3- In no event shall SMC - Sangdest Microelectronics (Nanjing) Co., Ltd be liable for any damages that may result from an accident or any other cause during operation of the user's units according to the datasheet(s). SMC - Sangdest Microelectronics (Nanjing) Co., Ltd assumes no responsibility for any intellectual property claims or any other problems that may result from applications of information, products or circuits described in the datasheets.

4- In no event shall SMC - Sangdest Microelectronics (Nanjing) Co., Ltd be liable for any failure in a semiconductor device or any secondary damage resulting from use at a value exceeding the absolute maximum rating.

5- No license is granted by the datasheet(s) under any patents or other rights of any third party or SMC - Sangdest Microelectronics (Nanjing) Co., Ltd.

6- The datasheet(s) may not be reproduced or duplicated, in any form, in whole or part, without the expressed written permission of SMC - Sangdest Microelectronics (Nanjing) Co., Ltd.

7- The products (technologies) described in the datasheet(s) are not to be provided to any party whose purpose in their application will hinder maintenance of international peace and safety nor are they to be applied to that purpose by their direct purchasers or any third party. When exporting these products (technologies), the necessary procedures are to be taken in accordance with related laws and regulations..

http://www.smc-diodes.com - sales@ smc-diodes.com •